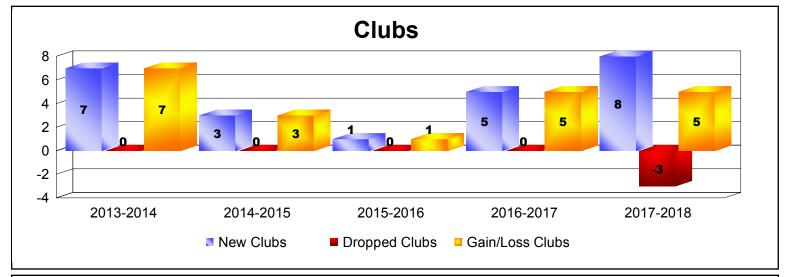
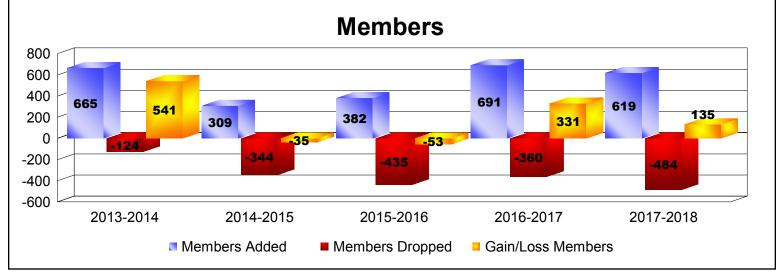
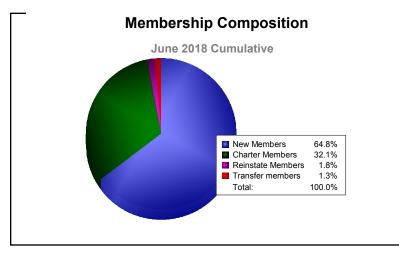
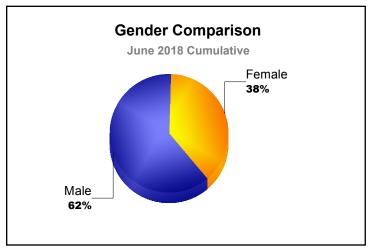
District 320 B As of June 2018 Cumulative

Year	New Clubs	Dropped Clubs	Gain/ Loss Clubs	New Members	Charter Members	Reinstate Members	Transfer Members	Total Member Added	Total Members Dropped	Gain/ Loss Members
2013-2014	7	0	7	401	235	26	3	665	-124	541
2014-2015	3	0	3	210	87	8	4	309	-344	-35
2015-2016	1	0	1	246	92	43	1	382	-435	-53
2016-2017	5	0	5	483	171	19	18	691	-360	331
2017-2018	8	-3	5	401	199	11	8	619	-484	135
Average	5	-1	4	348	157	21	7	533	-349	184









MBR0065 Page 1 of 1 8/27/2018 9:25:41AM